

WORKBOOK





OVERVIEW OF SYLVANSYNC READING

1) As a SylvanSync Reading Teacher, you will deliver instruction based on 5 Guiding Principles. The 5 Guiding Principles are:

1	Students build new on what they have already learned.
2	is critical to helping students learn specific skills.
3	is the instructional support given by the teacher or an electronic system during the instructional process.
4	Students need opportunities to demonstrate through checks of their knowledge and application of skills.
5	requires that students reflect on what they learned, how they learned it, and how they will apply what they learned in the future.

2) Successful readers have five key traits in common. The traits are:


•	Understand _		/	relationships
•	Apply	skills with acc	uracy and fluen	су
•	Automatically	refer to relevant		when reading
•	Continuously	build		
•		and	wh	at they read




3) SylvanSync Reading consists of four main strands and one optional strand. The five strands are:











4) Each Reading strand consists of a combination of the following Lesson Objects (LOs):





MANIPULATIVES, TABLE TOOLS, AND MATERIALS FOR READING

5) Manipulatives



•	A manipulative is a	material that students use to	o
	and problems cond	cretely.	
•	Manipulatives should be used if	needed for a co	oncept or

whenever a _____ will help with comprehension.

6) Table Tools



- Table Tools are _____ that support you in the delivery of high-quality Language Arts instruction.
- Some tools provide a ______ for different Language Arts concepts, while others are _____ and provide a work space for your students to practice.

7) Materials



- You will need _____ for motivation and _____ or ____ for your student's Learning Logs.
- When teaching Fluency ILOs, you will need printed copies of the fluency
 _____ and ____ and a 1-minute _____.





INSTRUCTING SYLVANSYNC READING

8) Getting Ready

•	Before your students arrive, review their			
	and choose which			
	to start with.			
•	You should deliver at least one Lesson Object from			
	each of the			
•	Review and Student Flags			
	to make sure you are aware of any important			
	information that might affect instruction.			
•	Prepare materials for the session, including:			



9) Lesson Objects

 How is the Fluency Pretest different from other Pretests?

While you deliver the Guided Practice, the other students at the table should be working

 Check in with the student and answer questions during the Independent Practice, but do not provide

10) Lesson Notes

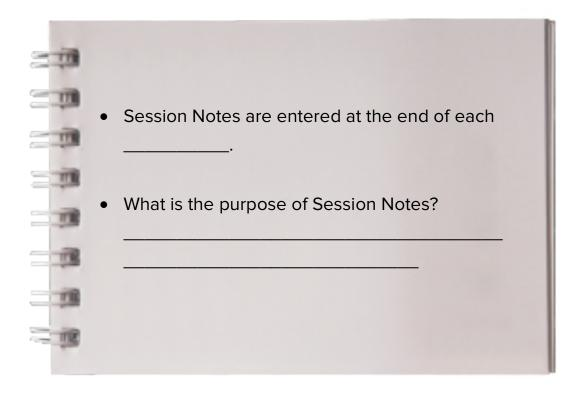
• Lesson Notes are entered at the end of each

 Lesson notes are notes to the _____ and the next _____.


What is the purpose of Lesson Notes?



11) Session Notes



When capturing Session Notes, use the WAS method:



"Kevin struggled a bit with Figurative Language and seemed to forget what he learned during the GP.

However, he was motivated by earning more tokens, and after doing a quick review, he was back on task and did the rest of the activities on his own.



12) Time Management



•	During each Reading Session, each student should
	complete:

0	Between	LOs
0	At least	_ LO from each available Reading
	Strand	
0	If available, at least _	Pretest
0	or more	e GP and IP lessons

• When is the only time you should deviate from delivering instruction in the order in which the ILOs are listed in the student's Daily Learning Plan (DLP)?



Additional Notes:	